







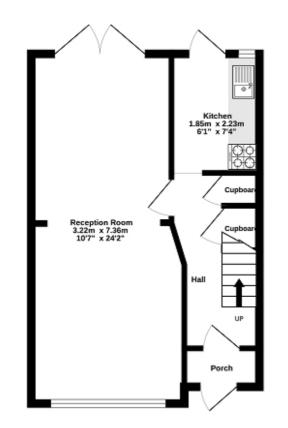


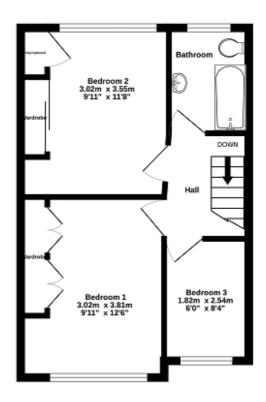
THREE BEDROOMS 24'2 X 10'7 LOUNGE DINING ROOM 7'4 X 6'1 KITCHEN FIRST FLOOR BATHROOM DOUBLE GLAZED WINDOWS GAS CENTRAL HEATING 52' REAR GARDEN GARAGE TO THE REAR NO ONWARD CHAIN





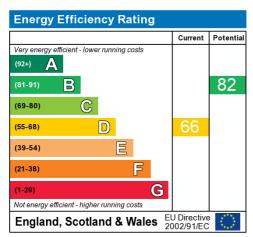
| Telephone | 020 8397 5151 Email chessingtonଉcompassea.co.uk Website www.compassea.co.uk Ground floor 38.9 sq.m. (419 sq.ft.) approx.





TOTAL FLOOR AREA: 77.8 sq.m. (837 sq.ft.) approx. While very adampt has been made to essure the accuracy of the floorpain contained here, measurements of doos, which and any other tense are appresimate and in responsibility is bleen for any error, omission or mis-statement. This plan is for likestative purposes only and should be used as such by any prospective purchase. The solver's, systems and applicances shown have not been tested and no guarantee as to their operability or efficiency on the given.





The energy efficiency rating is a measure of the overall efficiency of a home. The higher the rating the more energy efficient the home is and the lower the fuel bills will be.