







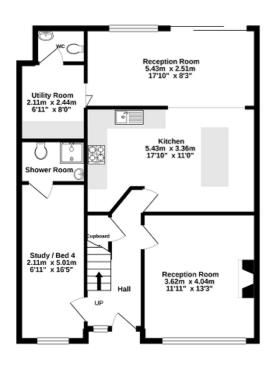
## 16 BRIDGE ROAD CHESSINGTON SURREY KT9 2EP OFFERS IN EXCESS £550,000

EXTENDED SEMI DETACHED HOUSE FOUR BEDROOMS TWO RECEPTION ROOMS 17'10 X 11' KITCHEN BREAKFAST ROOM EN-SUITE SHOWER TO BEDROOM FOUR DOUBLE GLAZED WINDOWS GAS CENTRAL HEATING UTILITY ROOM 68' X 27' REAR GARDEN OFF STREET PARKING



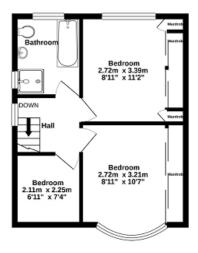


| Telephone | 020 8397 5151 Email chessingtonଉcompassea.co.uk Website www.compassea.co.uk Ground Floor 83.7 sq.m. (901 sq.ft.) approx.



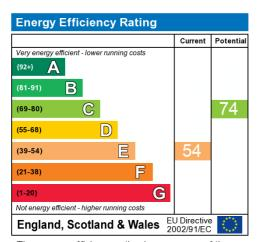


1st Floor 37.1 sq.m. (399 sq.ft.) approx.





TOTAL FLOOR AREA: 120.8 sg.m. (1301 sg.ft.) approx. Whist overy attemp has been made to ensure the accuracy of the floorprin cortained here, mascurements of doors, windows, rooms and my of whet ferms are approximate and no reopensibility is taken area verse, orrission or mis-statement. This plan is for illustrative purposes orly and should be used as such by any prospective purchaser. This spin is for illustrative purposes orly and should be used as such by any prospective purchaser. This spin is for illustrative purposes of the door been tested and no guarantee as to their openability of efficiency can be given.



The energy efficiency rating is a measure of the overall efficiency of a home. The higher the rating the more energy efficient the home is and the lower the fuel bills will be.